

Site Usage

19,558 Visits

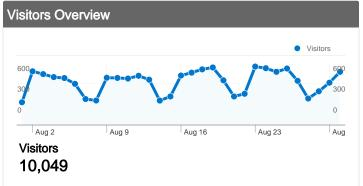
78,307 Pageviews

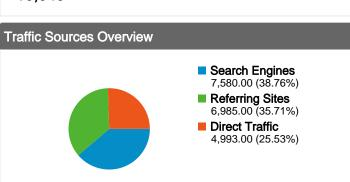
4.00 Pages/Visit

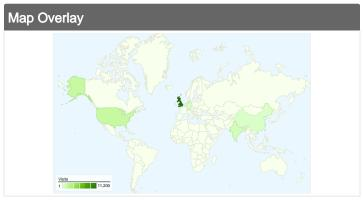
53.10% Bounce Rate

00:03:26 Avg. Time on Site

45.28% % New Visits







Content Overview		
Pages	Pageviews	% Pageviews
1	9,980	12.74%
/index.php	5,644	7.21%
/people.php	1,989	2.54%
/pages/research.html	1,805	2.31%
/pages/undergraduates-	1,630	2.08%



10,049 people visited this site

19,558 Visits

10,049 Absolute Unique Visitors

78,307 Pageviews

4.00 Average Pageviews

00:03:26 Time on Site

53.10% Bounce Rate

45.28% New Visits

Technical Profile

Browser	Visits	% visits	Connection Speed	Visits	% visits
Internet Explorer	10,559	53.99%	T1	9,783	50.02%
Firefox	5,276	26.98%	Unknown	4,291	21.94%
Chrome	1,974	10.09%	DSL	3,334	17.05%
Safari	1,477	7.55%	Cable	1,920	9.82%
Opera	167	0.85%	Dialup	203	1.04%

www.ceb.cam.ac.uk Traffic Sources Overview

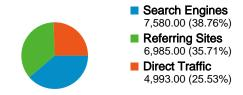


All traffic sources sent a total of 19,558 visits

25.53% Direct Traffic

35.71% Referring Sites

38.76% Search Engines



Top Traffic Sources

Sources	Visits	% visits
google (organic)	7,083	36.22%
(direct) ((none))	4,993	25.53%
cam.ac.uk (referral)	1,043	5.33%
tech.cam.ac.uk (referral)	825	4.22%
lookup.cam.ac.uk (referral)	659	3.37%

Keywords	Visits	% visits
nigel slater cambridge	314	4.14%
cambridge chemical	242	3.19%
chemical engineering	211	2.78%
alex routh	178	2.35%
howard chase, cambridge	158	2.08%

3



19,558 visits came from 138 countries/territories

Visits 19,558 % of Site Total: 100.00%	Pages/Visit 4.00 Site Avg: 4.00 (0.00%)	Avg. Time on Site 00:03:26 Site Avg: 00:03:26 (0.00%)		% New Visits 45.31% Site Avg: 45.28% (0.07%)	53.10 Site Avg:	Bounce Rate 53.10% Site Avg: 53.10% (0.00%)	
Country/Territory		Visits	Pages/Visit	Avg. Time on Site	% New Visits	Bounce Rate	
United Kingdom		11,200	3.38	00:03:22	24.69%	58.17%	
United States		1,634	4.14	00:03:04	76.93%	51.71%	
India		918	5.05	00:03:22	82.24%	42.05%	
Germany		504	4.28	00:03:07	62.90%	39.29%	
China		445	7.86	00:06:18	61.57%	38.20%	
Malaysia		391	4.65	00:03:41	57.80%	48.85%	
Australia		263	4.63	00:02:59	69.58%	50.19%	
Iran		261	3.68	00:03:09	40.23%	59.77%	
Singapore		219	5.36	00:04:03	59.82%	36.07%	

Canada	199	5.69	00:03:42	85.43%	38.69%
					1 - 10 of 138



Pages on this site were viewed a total of 78,307 times

78,307 Pageviews

57,984 Unique Views

53.10% Bounce Rate

Top Content

Pages	Pageviews	% Pageviews
/	9,980	12.74%
/index.php	5,644	7.21%
/people.php	1,989	2.54%
/pages/research.html	1,805	2.31%
/pages/undergraduates-chemeng-bameng.html	1,630	2.08%